

# **CLASS OF 2021**

Undergraduate and Graduate Outcome Report

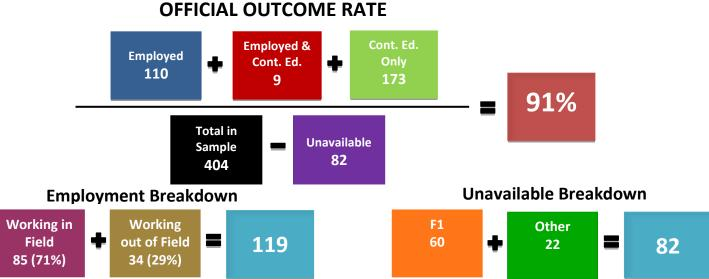
July 2022

# SCHOOL OF BUSINESS AND ACCOUNTING

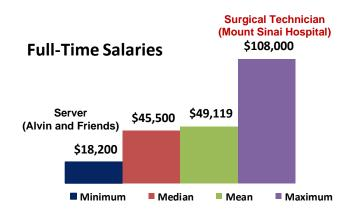
## SCHOOL OF BUSINESS AND ACCOUNTING

### **Overall Report Highlights**

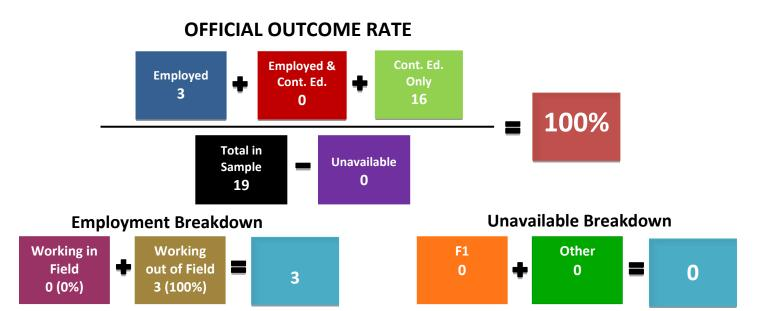
The total number of graduates in the Business and Accounting majors is 453. Data was collected on 89% of the class (sample size 404).



Categories	Asso	ociate	Bach	elor's	То	tal
	#	%	#	%	#	%
Sample Size	9:	1%	8	7%	89	9%
Employed	21	11%	89	42%	110	27%
Employed and Continuing Ed.	2	1%	7	3%	9	2%
Continuing Education	147	77%	26	12%	173	43%
Unavailable	15	8%	67	31%	82	20%
Unemployed and Seeking	5	3%	25	12%	30	7%
Total In Sample	190		214		404	
Total In Class	2	208		245		53
Official Outcome Rate	9	7%	8	3%	91%	



The total number of graduates in the Associate in Accounting major is 21. Data was collected on 90% of the class (sample size 19).



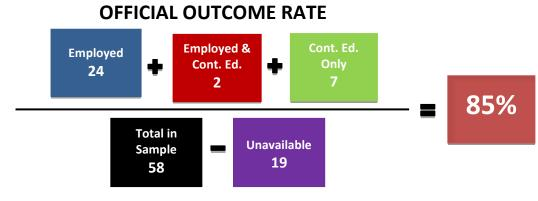
Categories	Bronx		OL		New Rochelle		Το	tal
	#	%	#	%	#	%	#	%
Sample Size	92%		100	%	80%		90	)%
Employed	2	17%	0	0%	1	25%	3	16%
Employed and Continuing Ed.	0	0%	0	0%	0	0%	0	0%
Continuing Education	10	83%	3	100%	3	75%	16	84%
Unavailable	0	0%	0	0%	0	0%	0	0%
Unemployed and Seeking	0	0%	0	0%	0	0%	0	0%
Total In Sample	12		3		4		19	
Total In Class	13		3		5		2	1
Official Outcome Rate	100%		100%		100%		100%	

#### **No Full-Time Salaries Reported**

\$- \$- \$- \$-

# **BBA in Accounting**

The total number of graduates in the Bachelor's in Accounting major is 65. Data was collected on 89% of the class (sample size 58).



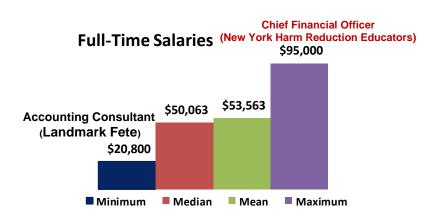
**Employment Breakdown** 



Unavailable Breakdown



Categories	Bro	onx	On	line	New R	ochelle	Total	
	#	%	#	%	#	%	#	%
Sample Size	83	3%	93	3%	95	5%	89	1%
Employed	14	56%	4	31%	6	30%	24	41%
Employed and Continuing Ed.	0	0%	0	0%	2	10%	2	3%
Continuing Education	3	12%	1	8%	3	15%	7	12%
Unavailable	3	12%	7	54%	9	45%	19	33%
Unemployed and Seeking	5	20%	1	8%	0	0%	6	10%
Total In Sample	25		13		20		58	
Total In Class	3	0	1	.4	2	1	6	5
Official Outcome Rate	77%		83%		100%		85%	

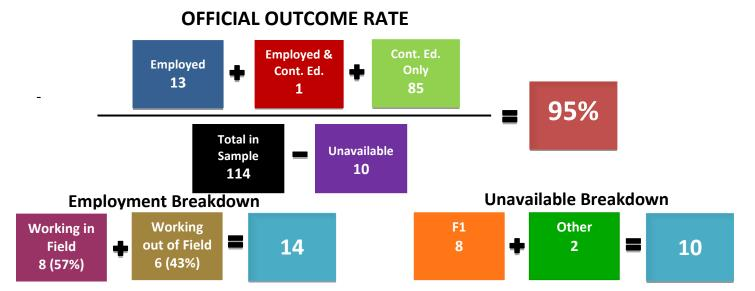


#### Occupations:

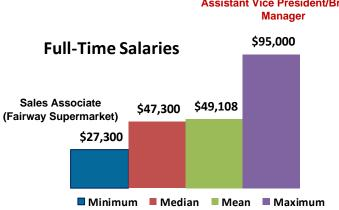
Account Payable Accounting Assistant Accounting Clerk Accounts Payable/ Receivables Business Tax Associate Chief Financial Officer Financial Analyst Financial Planning Analyst Online Bookkeeper Revenue Cycle Coordinator Senior Accountant Tax Preparer

## AAS in Business Administration

The total number of graduates in the Associate in Business Administration major is 121. Data was collected on 94% of the class (sample size 114).



Categories	Bro	onx	On	line	New R	ochelle	Total	
	#	%	#	%	#	%	#	%
Sample Size	9:	1%	10	0%	96	5%	9,	4%
Employed	8	16%	5	26%	0	0%	13	11%
Employed and Continuing Ed.	0	0%	1	5%	0	0%	1	1%
Continuing Education	40	78%	12	63%	33	75%	85	75%
Unavailable	1	2%	0	0%	9	20%	10	9%
Unemployed and Seeking	2	4%	1	5%	2	5%	5	4%
Total In Sample	51		19		44		114	
Total In Class	56		19		46		121	
Official Outcome Rate	96%		95%		94	1%	95%	

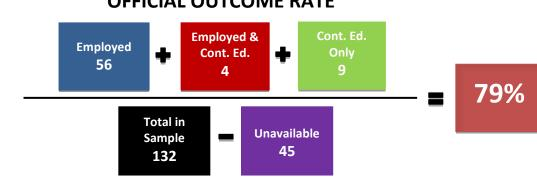


### **Assistant Vice President/Branch**

#### **Occupations:** Administrative Assistant Assistant Manager Assistant Vice President/Branch Manager Case Manager Logistics Specialist Receptionist Sales Associate Warehouse Manager

# **BBA in Business Management**

The total number of graduates in the Bachelor's in Business Management major is 148. Data was collected on 89% of the class (sample size 132).



### **OFFICIAL OUTCOME RATE**

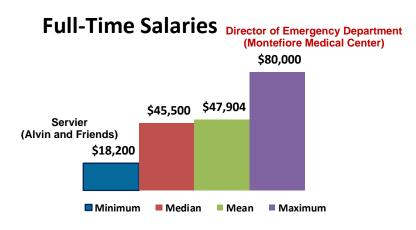
#### **Employment Breakdown**



#### **Unavailable Breakdown**



Categories	Bro	onx	On	line	New R	ochelle	Total	
	#	%	#	%	#	%	#	%
Sample Size	85	5%	89	9%	94	!%	89	9%
Employed	24	52%	17	43%	15	33%	56	42%
Employed and Continuing Ed.	3	7%	1	3%	0	0%	4	3%
Continuing Education	5	11%	1	3%	3	7%	9	7%
Unavailable	5	11%	21	53%	19	41%	45	34%
Unemployed and Seeking	9	20%	0	0%	9	20%	18	14%
Total In Sample	46		40		46		132	
Total In Class	54		45		49		148	
Official Outcome Rate	78%		100%		67	1%	79%	

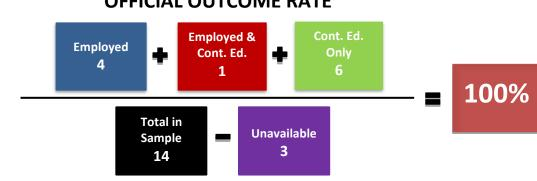


#### **Occupations:**

Administrative Assistant/Project Manager Advisor Assistant Director **Branch Manager** Broadcast Traffic Manager **Business Marketing Coordinator** Control Room Specialist **Customer Service Representative Director of Emergency Department Executive Assistant HR** Specialist Human Resources Coordinator Job Developer Marketing Associate Night Manager Office Manager Operations Supervisor Recruiter/HR Solution Specialist Sr. Patient Coordinator

### **BBA** in General Business and Professional Studies

The total number of graduates in the Bachelor's in General Business and Professional Studies majors is 16. Data was collected on 88% of the class (sample size 14).



### **OFFICIAL OUTCOME RATE**

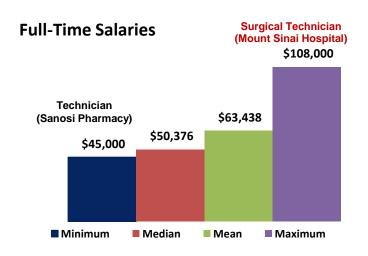
#### **Employment Breakdown**



#### **Unavailable Breakdown**



Categories	Bronx		0	nline	New R	ochelle	Total	
	#	%	#	%	#	%	#	%
Sample Size	8	9%	8	60%	C	)%	8	8%
Employed	2	25%	1	25%	1	0%	4	29%
Employed and Continuing Ed.	0	0%	1	25%	0	0%	1	7%
Continuing Education	4	50%	1	25%	1	0%	6	43%
Unavailable	2	25%	1	25%	0	0%	3	21%
Unemployed and Seeking	0	0%	0	0%	0	0%	0	0%
Total In Sample	8		4		2		14	
Total In Class	9		5		2		16	
Official Outcome Rate	100%		100%		C	)%	100%	

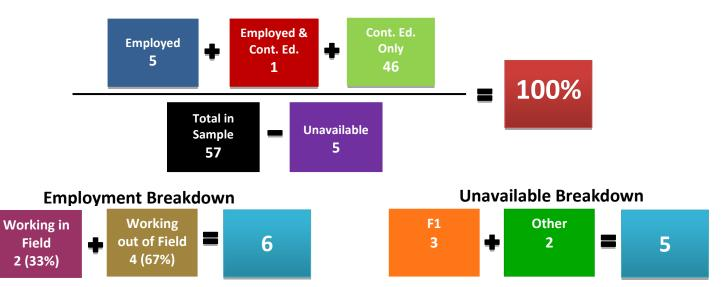


#### Occupations: Branch Supervisor Front Desk Representative **Surgical Technician** Technician

## AAS in Sports Management

The total number of graduates in the AAS in Sports Management major is 66. Data was collected on 86% of the class (sample size 57).





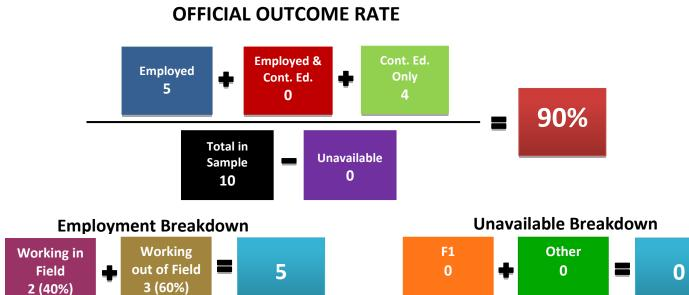
Categories	Bronx		On	Online		ochelle	Total	
	#	%	#	%	#	%	#	%
Sample Size	88	3%	10	)0%	85	5%	8	5%
Employed	4	27%	0	0%	1	2%	5	9%
Employed and Continuing Ed.	0	0%	0	0%	1	2%	1	2%
Continuing Education	11	73%	1	100%	34	83%	46	81%
Unavailable	0	0%	0	0%	5	12%	5	9%
Unemployed and Seeking	0	0%	0	0%	0	0%	0	0%
Total In Sample	15		1		41		57	
Total In Class	17		1		48		66	
Official Outcome Rate	100%		100%		100%		100%	



Occupations: Coach/Tournament Director Team Manager

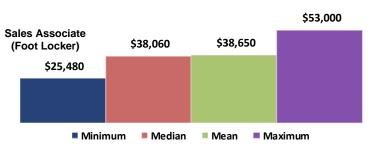
# **BBA in Sports Management**

The total number of graduates in the BBA in Sports Management major is 16. Data was collected on 63% of the class (sample size 10).



#### Online **New Rochelle** Total Categories Bronx # % # % # % # % Sample Size 33% 0% 80% 63% 0 0% 0% 5 5 Employed 0 63% 50% 0 Employed and Continuing Ed. 0% 0 0% 0 0% 0 0% 2 0 0% 2 4 40% **Continuing Education** 100% 25% 0 0% Unavailable 0% 0 0% 0 0 0% 0 0 1 1 Unemployed and Seeking 0% 0% 13% 10% 2 Total In Sample 0 8 10 Total In Class 6 0 10 16 100% 0% 88% 90% **Official Outcome Rate**

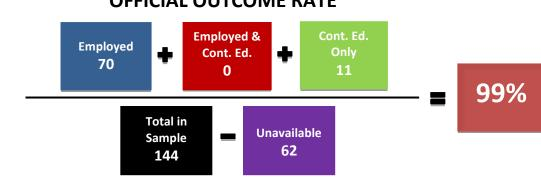
#### **Full-Time Salaries**



Student Engagements Coordinator (Validus Preparatory School) Occupations: Marketing/Sales Trainee Student Engagements Coordinator

## Master's in Business Administration

The total number of graduates in the Master's in Business Administration major is 159. Data was collected on 91% of the class (sample size 144).



### **OFFICIAL OUTCOME RATE**

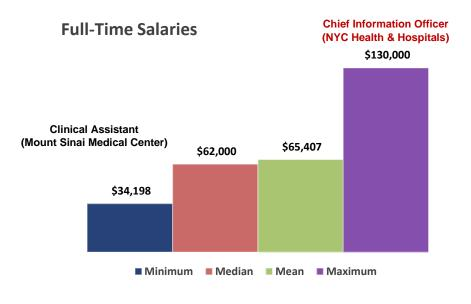
#### **Employment Breakdown**



#### Unavailable Breakdown



Categories	Br	onx	Online		New R	ochelle	Total	
	#	%	#	%	#	%	#	%
Sample Size	90	0%	82	2%	94	1%	91	1%
Employed	33	94%	19	70%	18	22%	70	49%
Employed and Continuing Ed.	0	0%	0	0%	0	0%	0	0%
Continuing Education	1	3%	1	4%	9	11%	11	8%
Unavailable	1	3%	7	26%	54	66%	62	43%
Unemployed and Seeking	0	0%	0	0%	1	1%	1	1%
Total In Sample	35		27		82		144	
Total In Class	3	39	3	3	8	7	1	59
Official Outcome Rate	10	0%	10	0%	96	5%	99	9%

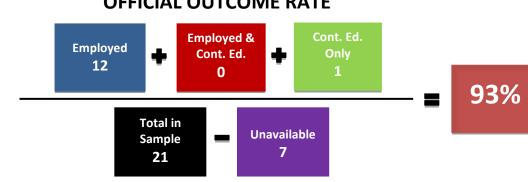


#### **Occupation:**

Asset Management Associate Product Manager, LifeCycle Benefits Coordinator/Team Leader **Billing Supervisor Business Analyst Chief Information Officer** Director of Career Services **Director of Operations Empowerment Specialist Financial Analyst Financial Management Analyst** Food Service Director Human Resources Assistant Practice Supervisor Project Manager Recruiter **Regulatory Compliance Coordinator Respiratory Specialist** Sr. Talent Acquisition Specialist Staff Accountant/Grant Administrator Stock Broker

# Master's in Accounting

The total number of graduates in the Master's in Accounting major is 21. Data was collected on 100% of the class (sample size 21).



### **OFFICIAL OUTCOME RATE**

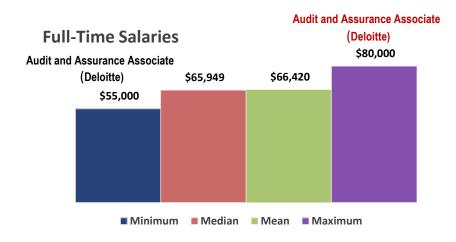
#### **Employment Breakdown**



#### **Unavailable Breakdown**



Categories	Bi	onx	On	Online		New Rochelle		otal
	#	%	#	%	#	%	#	%
Sample Size	10	00%	C	)%	10	0%	10	0%
Employed	9	90%	0	0%	3	27%	12	57%
Employed and Continuing Ed.	0	0%	0	0%	0	0%	0	0%
Continuing Education	1	10%	0	0%	0	0%	1	5%
Unavailable	0	0%	0	0%	7	64%	7	33%
Unemployed and Seeking	0	0%	0	0%	1	9%	1	5%
Total In Sample	10		0		11		21	
Total In Class		10		0	1	1	2	21
Official Outcome Rate	10	00%	C	)%	7.	5%	9	3%



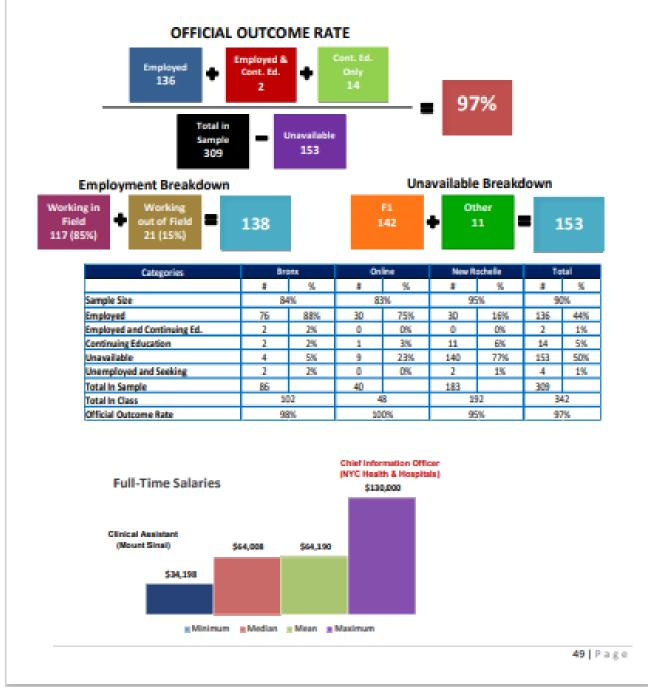
Occupation: Accounts Payable Manager Audit and Assurance Associate Audit Assistant Tax Consultant

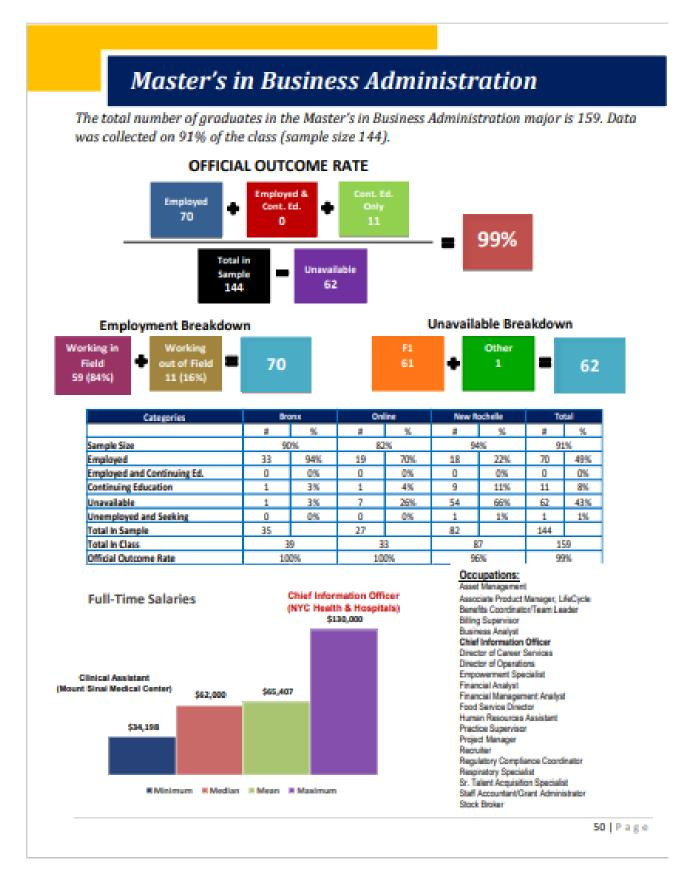
# **KING GRADUATE SCHOOL**

### KING GRADUATE SCHOOL

### **Overall Report Highlights**

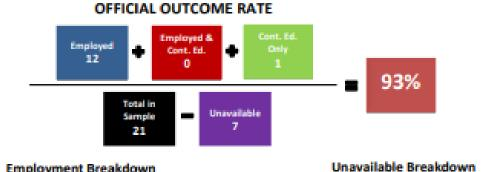
The total number of graduates in the King Graduate School is 342. Data was collected on 90% of the class (sample size 309).





### Master's in Accounting

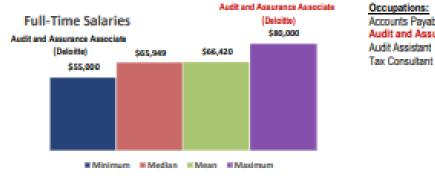
The total number of graduates in the Master's in Accounting major is 21. Data was collected on 100% of the class (sample size 21).



#### Employment Breakdown

Working out of Field 0 (0%) Working in Other Field 12 ٠ 0 7 12 (100%)

Categories	Bn	3115	Oni	line	New R	ochelle	Total	
		<b>%</b>		%		%		%
Sample Size	10	0%	0	%	10	0%	10	<b>195</b>
Employed	9	90%	0	0%	3	27%	12	57%
Employed and Continuing Ed.	0	0%	0	0%	0	0%	0	0%
Continuing Education	1	10%	0	0%	0	0%	1	5%
Unavailable	0	0%	0	0%	7	64%	7	33%
Unemployed and Seeking	0	0%	0	0%	1	9%	1	5%
Total In Sample	10		0		11		- 21	
Total In Class	1	0	(	)	1	1	2	1
Official Outcome Rate	10	0%	0	%	7	8	95	84

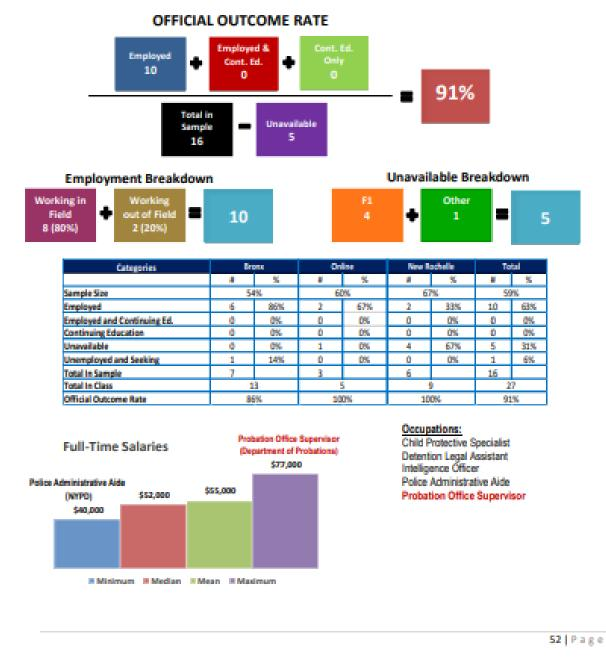


Accounts Payable Manager Audit and Assurance Associate

51 | Page

### Master's in Criminal Justice


The total number of graduates in the Master's in Criminal Justice major is 27. Data was collected on 59% of the class (sample size 16).



### Master of Public Health

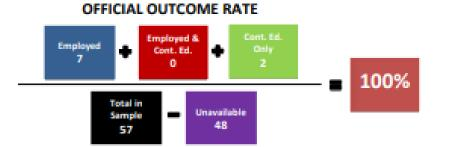
EMinimum EMedian EMean EMaximum

The total number of graduates in the Master of Public Health major is 37. Data was collected on 95% of the class (sample size 35).



### Master's in Computer Science

The total number of graduates in the Master's in Computer Science major is 58. Data was collected on 98% of the class (sample size 57).

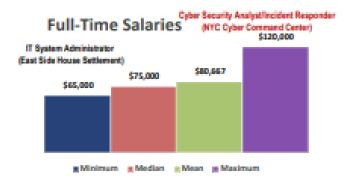


**Employment Breakdown** 

Unavailable Breakdown

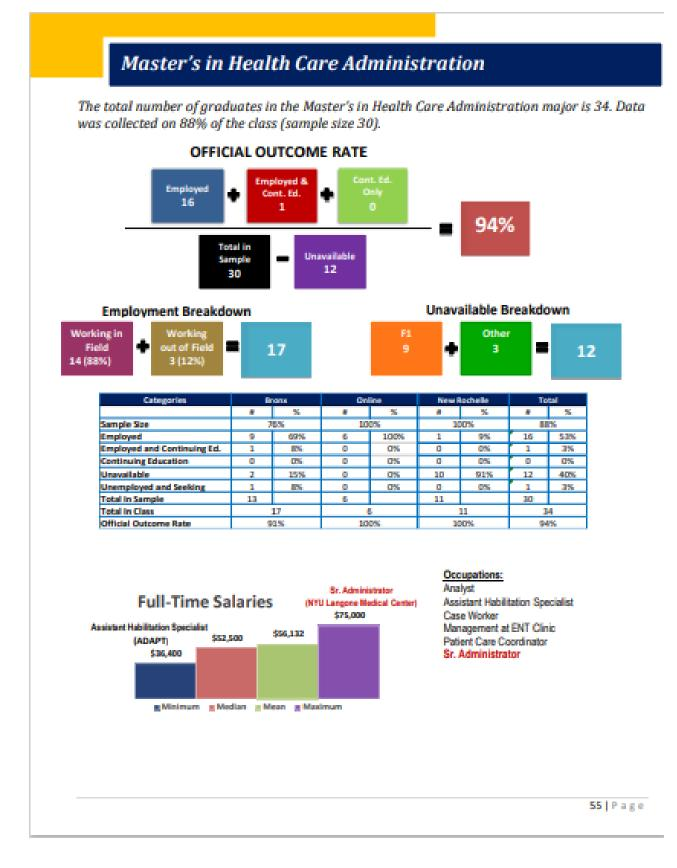


Categories	Brons		Oni	Online		lochelle	Total	
		×		%		5		<b>%</b>
Sample Size	1	00%	0	%	9	8%	90	N
Employed	5	100%	0	0%	2	4%	7	12%
Employed and Continuing Ed.	0	0%	0	0%	0	0%	0	0%
Continuing Education	0	0%	0	0%	2	4%	2	4%
Unavailable	0	0%	0	0%	48	92%	48	84%
Unemployed and Seeking	0	0%	0	0%	0	0%	0	0%
Total in Sample	5		0		52		57	
Total in Class		5	(		1.1.1	53	5	5
Official Outcome Rate	1	100%		0%		0%	100%	



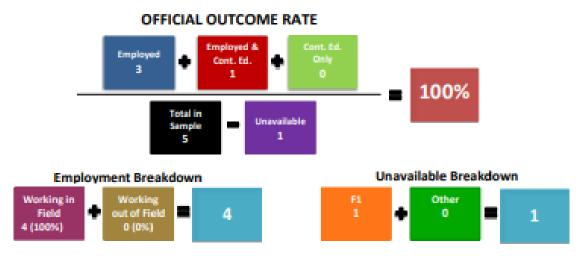
#### Occupations:

Cyber Security Analyst/Incident Responder Digital Communication Specialist IT System Administrator Operations Manager Senior Loan Consultant

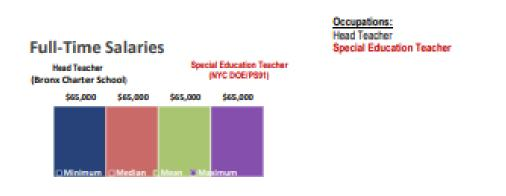


### MAT in Childhood Urban Ed/Special Ed

The total number of graduates in the MAT Childhood Urban Ed/Special Ed major is 5. Data was collected on 100% of the class (sample size 5).



Categories	College	e Wide
		×.
Sample Size	10	9%
Employed	3	60%
Employed and Continuing Ed.	1	20%
Continuing Education	0	0%
Unavailable	1	20%
Unemployed and Seeking	0	0%
Total In Sample	5	
Total in Class		
Official Outcome Rate	10	0%



56 | Page





# **CLASS OF 2022**

Undergraduate and Graduate Outcome Report

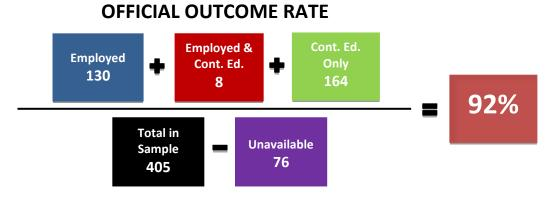
November 2023

# SCHOOL OF BUSINESS AND ACCOUNTING

## SCHOOL OF BUSINESS AND ACCOUNTING

### **Overall Report Highlights**

The total number of graduates in the Business and Accounting majors is 446. Data was collected on 91% of the class (sample size 405).



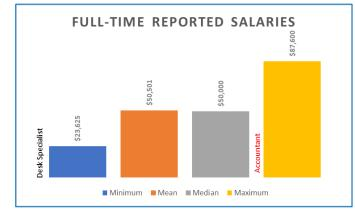
#### **Employment Breakdown**



#### Unavailable Breakdown

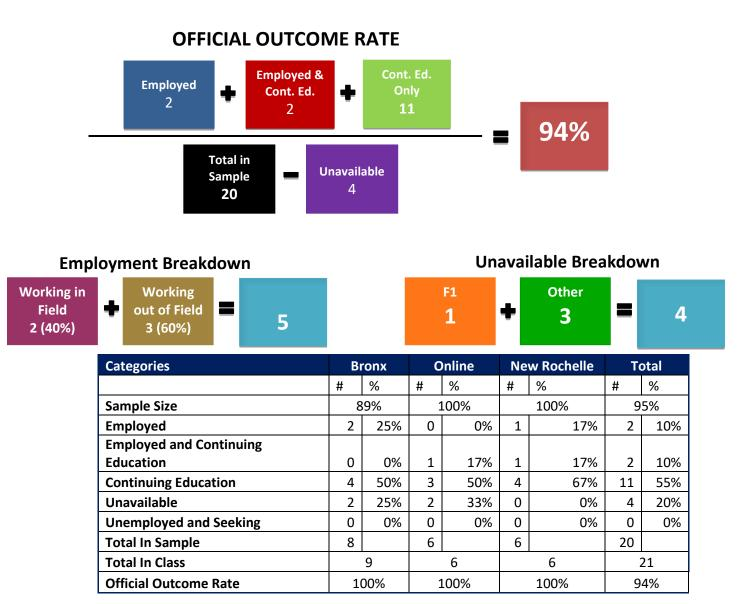


Categories	Asso	ciate's	Bach	nelor's	Тс	otal
	#	%	#	%	#	%
Sample Size	9	3%	8	8%	9	1%
Employed	28	14%	102	50%	130	32%
Employed and Continuing						
Education	2	1%	6	3%	8	2%
Continuing Education	135	68%	29	14%	164	40%
Unavailable	28	14%	48	23%	76	19%
Unemployed and Seeking	6	3%	21	10%	27	7%
Total In Sample	199		206		405	
Total In Class	2	13	2	.33	4	46
Official Outcome Rate	9	6%	8	7%	9	2%



# AAS in Accounting

The total number of graduates in the Associate in Accounting major is 21. Data was collected on 95% of the class (sample size 20).

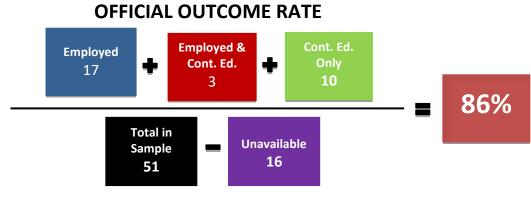




Occupations: Accounting Assistant Accountant Group Leader Sales Associate Team Member

# **BBA in Accounting**

The total number of graduates in the Bachelor's in Accounting major is 52. Data was collected on 98% of the class (sample size 51).



**Employment Breakdown** 



Unavailable Breakdown



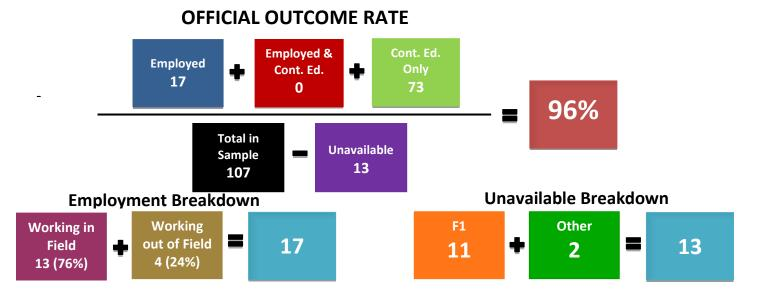
Categories	Bronx		Online		New Rochelle		Total	
	#	%	#	%	#	%	#	%
Sample Size	10	00%	10	00%		96%	9	8%
Employed	5	38%	2	13%	10	45%	17	33%
Employed and Continuing								
Education	1	8%	1	6%	1	5%	3	6%
Continuing Education	5	38%	2	13%	3	14%	10	20%
Unavailable	1	8%	9	56%	6	0%	16	31%
Unemployed and Seeking	1	8%	2	13%	2	0%	5	10%
Total In Sample	13		16		22		51	
Total In Class	13 16 23		-,	52				
Official Outcome Rate	9	2%	7	1%		88%	8	6%



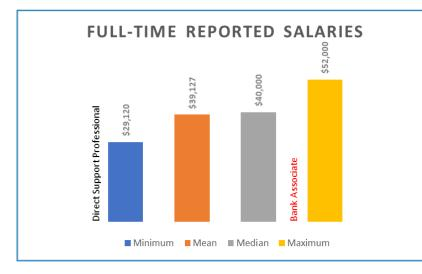
Occupations: Account Assistant Accountant Associate Banker Auditor Bookkeeper- Owner Facility Coordinator Fund Accountant Math Teacher Program Manager Staff Assistant/Accountant Tax Accountant Tax Specialist

# AAS in Business Administration

The total number of graduates in the Associate in Business Administration major is 113. Data was collected on 95% of the class (sample size 107).



Categories	Bro	onx	Online		New	/ Rochelle	Total	
	#	%	#	%	#	%	#	%
Sample Size	95	5%	10	0%		93%	95	5%
Employed	5	14%	5	31%	7	13%	17	16%
Employed and Continuing Education	0	0%	0	0%	0	0%	0	0%
Continuing Education	27	75%	9	56%	37	67%	73	68%
Unavailable	1	3%	1	6%	11	0%	13	12%
Unemployed and Seeking	3	8%	1	6%	0	0%	4	4%
Total In Sample	36		16		55		107	
Total In Class	3	8	1	6		59	1	13
Official Outcome Rate	91	.%	93	8%		100%	96	5%

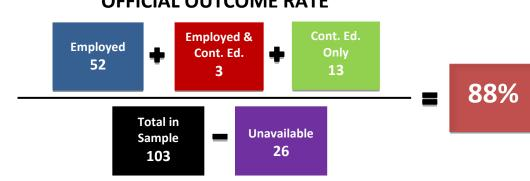


#### **Occupations:**

Bank Associate Direct Support Professional Motor Vehicle Representative Package Handler Security Guard

# **BBA in Business Management**

The total number of graduates in the Bachelor's in Business Management major is 121. Data was collected on 85% of the class (sample size 103).



### **OFFICIAL OUTCOME RATE**

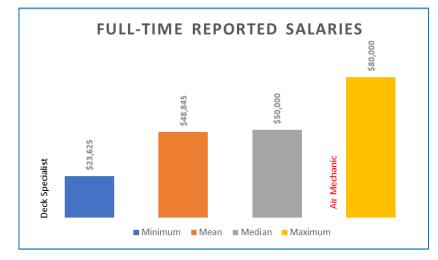
#### **Employment Breakdown**



#### **Unavailable Breakdown**



Categories	Bro	onx	On	line	New F	lochelle		Total
	#	%	#	%	#	%	#	%
Sample Size	83	8%	94	1%	7	9%		85%
Employed	29	66%	12	36%	11	42%	52	50%
Employed and Continuing								
Education	1	2%	2	6%	0	0%	3	3%
Continuing Education	9	20%	3	9%	1	4%	13	13%
Unavailable	3	7%	12	36%	11	0%	26	25%
Unemployed and Seeking	2	5%	4	12%	3	0%	9	9%
Total In Sample	44		33		26		103	
Total In Class	53		3	35		33		121
Official Outcome Rate	95	5%	81	L%	80%		88%	

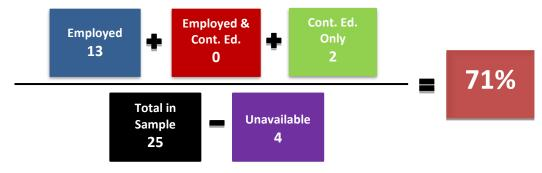


**Occupations: Accounts Payable** Air Mechanic Area Manager Branch Ambassador **Client Care Agent Customer Service Team Lead Deck Specialist Executive Assistant HR** Specialist **Prevention Specialist** 

### **BBA in General Business and Professional Studies**

The total number of graduates in the Bachelor's in General Business and Professional Studies majors is 29. Data was collected on 86% of the class (sample size 25).





**Employment Breakdown** 



Unavailable Breakdown



Categories	Bronx		Online		Ne	w Rochelle	Total	
	#	%	#	%	#	%	#	%
Sample Size	8	32%	8	8%		100%	8	6%
Employed	5	56%	7	50%	1	50%	13	52%
Employed and Continuing								
Education	0	0%	0	0%	0	0%	0	0%
Continuing Education	0	0%	1	7%	1	50%	2	8%
Unavailable	1	11%	3	21%	0	0%	4	16%
Unemployed and Seeking	3	33%	3	21%	0	0%	6	24%
Total In Sample	9		14		2		25	
Total In Class		11		16		2		29
Official Outcome Rate	6	53%	7	3%		100%	7	1%

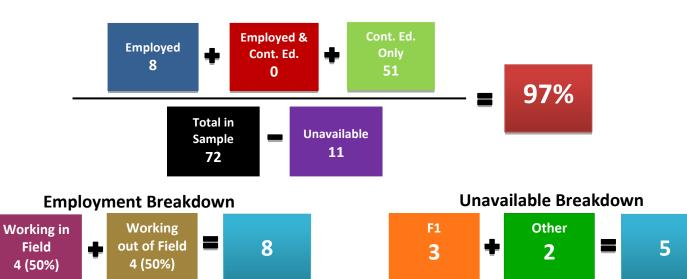


#### **Occupations:**

Amazon Buyer Assistant Manager Business Development Assistant Program Director Director of Housekeeping - Task Force Human Resource Manager Manager of Training and Development (Epic) Medical Assistant Office Administrator Project Manager Systems Specialist

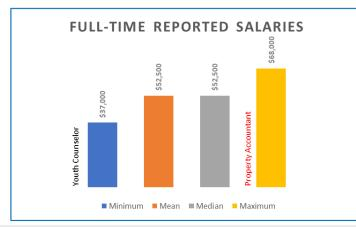
## AAS in Sports Management

The total number of graduates in the AAS in Sports Management major is 79. Data was collected on 91% of the class (sample size 72).



OFFICIAL OUTCOM	E RATE
-----------------	--------

Categories	Bronx		Online		New Rochelle		Total	
	#	%	#	%	#	%	#	%
Sample Size	81	%	-	L00%	9	6%	9	1%
Employed	2	9%	0	0%	6	12%	8	11%
Employed and Continuing								
Education	0	0%	0	0%	0	0%	0	0%
Continuing Education	19	86%	0	0%	32	65%	51	71%
Unavailable	1	5%	0	0%	10	0%	11	15%
Unemployed and Seeking	0	0%	1	100%	1	0%	2	3%
Total In Sample	22		1		49		72	
Total In Class	27	7		1	51			79
Official Outcome Rate	100	)%		0%	9	7%	9	7%



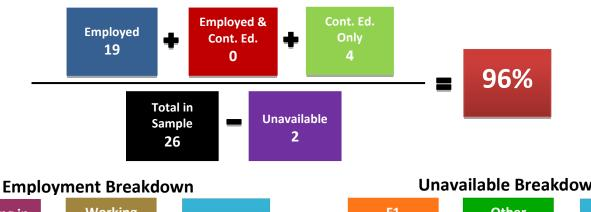
#### **Occupations:**

Pro Baseball Player Strategic Advancement Coordinator Youth Counselor

# **BBA in Sports Management**

The total number of graduates in the BBA in Sports Management major is 30. Data was collected on 87% of the class (sample size 26).









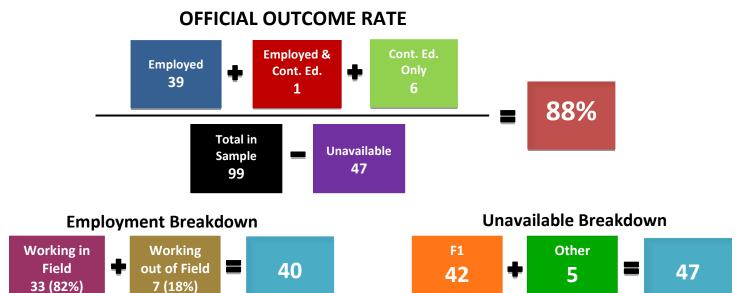
Categories	Bro	nx	Online		New Rochelle		Total	
	#	%	#	%	#	%	#	%
Sample Size	100	)%	Ν	I/A	67	'%	87	%
Employed	14	78%	0	0%	5	63%	19	73%
Employed and Continuing								
Education	0	0%	0	0%	0	0%	0	0%
Continuing Education	3	17%	0	0%	1	13%	4	15%
Unavailable	0	0%	0	0%	2	0%	2	8%
Unemployed and Seeking	1	6%	0	0%	0	0%	1	4%
Total In Sample	18		0	0%	8		26	
Total In Class	18			0	12		30	
Official Outcome Rate	94	%	Ν	I/A	10	0%	96%	





## Master's in Business Administration

The total number of graduates in the Master's in Business Administration major is 103. Data was collected on 96% of the class (sample size 99).



Categories	Br	onx	On	line	New	Rochelle	То	otal
	#	%	#	%	#	%	#	%
Sample Size	9	6%	10	0%		95%	9	6%
Employed	18	82%	13	0%	8	14%	39	39%
Employed and Continuing								
Education	0	0%	0	0%	1	2%	1	1%
Continuing Education	2	9%	1	0%	3	5%	6	6%
Unavailable	1	5%	3	0%	43	0%	47	47%
Unemployed and Seeking	1	5%	4	0%	1	0%	6	6%
Total In Sample	22		21	0%	56		99	
Total In Class		23	2	1		59	1	.03
Official Outcome Rate	9	5%	78	3%		92%	8	8%

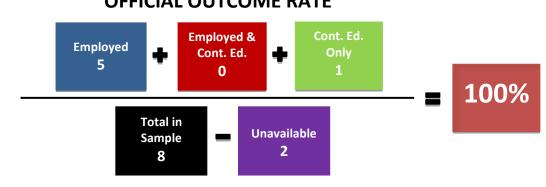


#### **Occupations:**

Assistant General Manager Buyer Chief Compliance Officer Emergency Department Associate Materials Supervisor Medicaid Interviewer Project Manager Registered Nurse

# Master's in Accounting

The total number of graduates in the Master's in Accounting major is 8. Data was collected on 100% of the class (sample size 8).



### **OFFICIAL OUTCOME RATE**

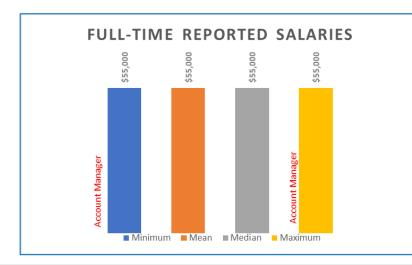
**Employment Breakdown** 



**Unavailable Breakdown** 



Categories	Bronx		Online		New Rochelle		Total	
	#	%	#	%	#	%	#	%
Sample Size	100	)%	N,	/A	100	%	1	00%
Employed	4	100%	0	0%	1	25%	5	63%
Employed and Continuing Education	0	0%	0	0%		0%	0	0%
Continuing Education	0	0%	0	0%	1	25%	1	13%
Unavailable	0	0%	0	0%	2	0%	2	25%
Unemployed and Seeking	0	0%	0	0%	0	0%	0	0%
Total In Sample	4		0	0%	4		8	
Total In Class	4		N/A		4		8	
Official Outcome Rate	100	)%	N,	/Α	100%		100%	



#### **Occupations:**

Account Manager **Financial Analyst** Senior Tax Consultant Staff Accountant Tax Consultant II



# **CLASS OF 2023**

Undergraduate and Graduate Outcome Report

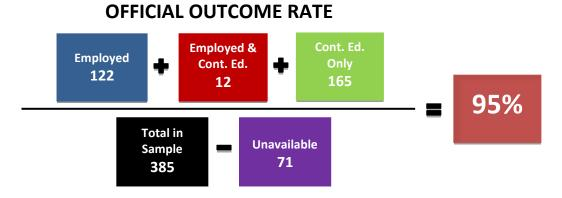
July 2024

# SCHOOL OF BUSINESS AND ACCOUNTING

## SCHOOL OF BUSINESS AND ACCOUNTING

### **Overall Report Highlights**

The total number of graduates in the Business and Accounting majors is 428. Data was collected on 90% of the class (385 sample size).



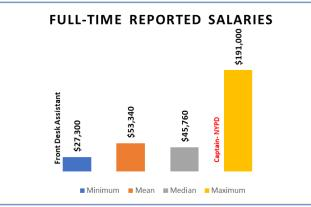
#### **Employment Breakdown**



#### Unavailable Breakdown

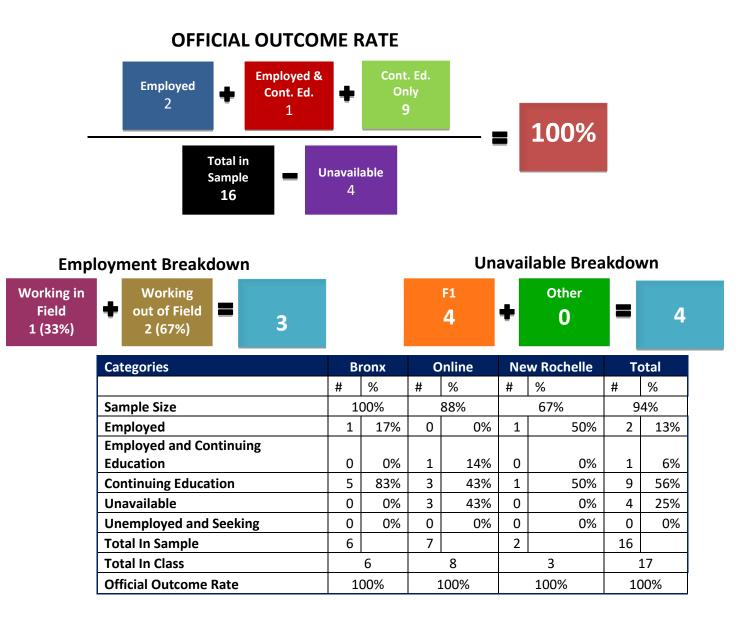


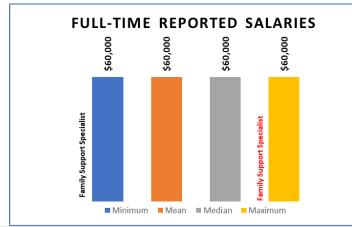
Categories	Asso	ciate's	Bach	nelor's	Тс	otal
	#	%	#	%	#	%
Sample Size	9	1%	8	9%	9	0%
Employed	32	16%	90	47%	122	32%
Employed and Continuing						
Education	2	1%	10	5%	12	3%
Continuing Education	125	64%	40	3%	165	43%
Unavailable	30	15%	41	22%	71	18%
Unemployed and Seeking	6	3%	9	5%	15	4%
Total In Sample	195		190		385	
Total In Class	2	14	2	14	4	28
Official Outcome Rate	9	6%	9	4%	9	5%



# AAS in Accounting

The total number of graduates in the Associate in Accounting major is 17. Data was collected on 94% of the class (sample size 16).

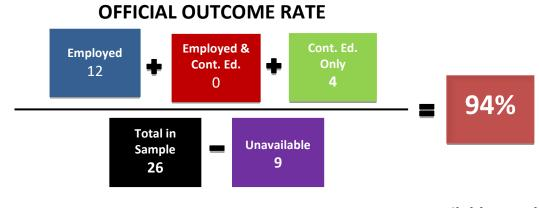




Occupations: Front Desk Agent Family Support Specialist

# **BBA in Accounting**

The total number of graduates in the Bachelor's in Accounting major is 26. Data was collected on 100% of the class (sample size 26).



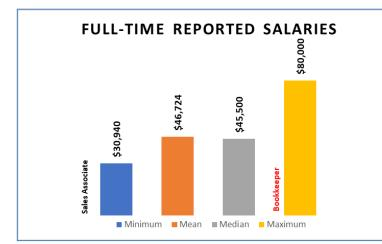
### Employment Breakdown



Unavailable Breakdown



Categories	Bronx		Online		New	/ Rochelle	Total	
	#	%	#	%	#	%	#	%
Sample Size	10	00%	10	00%		100%	10	00%
Employed	7	78%	3	23%	2	50%	12	46%
Employed and Continuing								
Education	0	0%	0	0%	0	0%	0	0%
Continuing Education	1	11%	2	15%	1	25%	4	15%
Unavailable	0	0%	8	62%	1	0%	9	35%
Unemployed and Seeking	1	11%	0	0%	0	0%	1	4%
Total In Sample	9		13		4		26	
Total In Class	9			13	4		26	
Official Outcome Rate	8	9%	10	00%		100%	9	4%

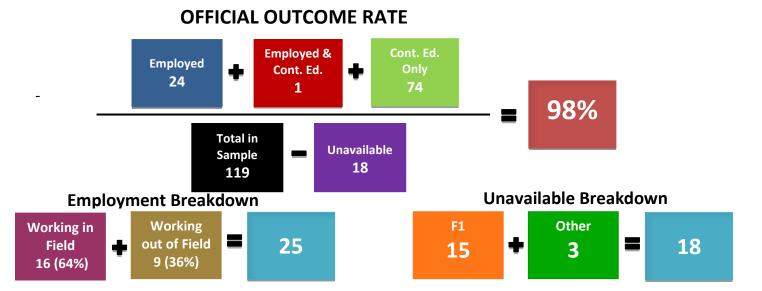


#### Occupations: Accountant Billing Analyst Bookkeeper Junior Accountant

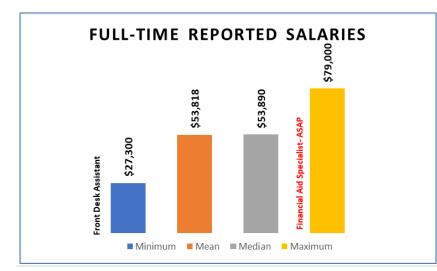
Tax Associate Tax Preparer

## AAS in Business Administration

The total number of graduates in the Associate in Business Administration major is 128. Data was collected on 93% of the class (sample size 119).



Categories	Bronx		Online		New	/ Rochelle	Total	
	#	%	#	%	#	%	#	%
Sample Size	93	8%	93%			93%	93%	
Employed	17	32%	3	23%	4	8%	24	20%
Employed and Continuing Education	0	0%	1	8%	0	0%	1	1%
Continuing Education	32	60%	7	54%	35	66%	74	62%
Unavailable	2	4%	2	15%	14	0%	18	15%
Unemployed and Seeking	2	4%	0	0%	0	0%	2	2%
Total In Sample	53		13		53		119	
Total In Class	57		14		57		128	
Official Outcome Rate	96%		100%		100%		98%	

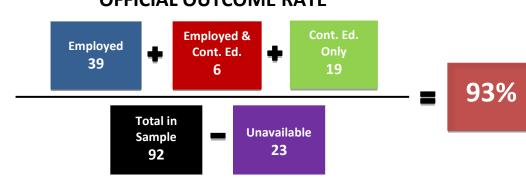


#### **Occupations:**

Billing Specialist Code Compliance Supervisor Director of Field Coordination Financial Aid Specialist- ASAP Front Desk Assistant Sales Advisor Shift Supervisor Teller

# **BBA in Business Management**

The total number of graduates in the Bachelor's in Business Management major is 106. Data was collected on 87% of the class (sample size 92).



### **OFFICIAL OUTCOME RATE**

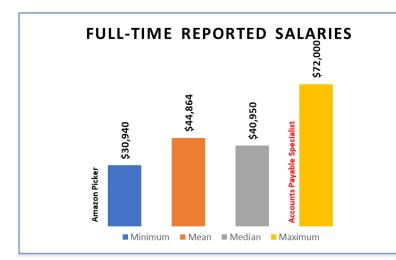
#### **Employment Breakdown**



#### Unavailable Breakdown



Categories	Bronx		Online		New F	Rochelle	Total		
	#	%	#	%	#	%	#	%	
Sample Size	88	\$%	100%		84%		87%		
Employed	16	76%	11	31%	12	33%	39	42%	
Employed and Continuing									
Education	1	5%	3	9%	2	6%	6	7%	
Continuing Education	2	10%	7	20%	10	28%	19	21%	
Unavailable	1	5%	13	37%	9	0%	23	25%	
Unemployed and Seeking	1	5%	1	3%	3	0%	5	5%	
Total In Sample	21		35		36		92		
Total In Class	24		35		43		106		
Official Outcome Rate	95	5%	95%		89%		93%		



Occupations: Accounts Payable Accounts Payable Specialist City Carrier EMS Driver Finance Assistant HRIS Coordinator Patient Transport Receptionist Vice President of Compliance

### **BBA in General Business and Professional Studies**

The total number of graduates in the Bachelor's in General Business and Professional Studies majors is 61. Data was collected on 90% of the class (sample size 55).





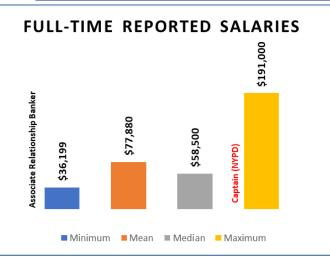
**Employment Breakdown** 



Unavailable Breakdown



Categories	Bronx		Online		Ne	w Rochelle	Total	
	#	%	#	%	#	%	#	%
Sample Size	8	39%	91%			86%	90%	
Employed	10	59%	17	53%	2	33%	29	53%
Employed and Continuing								
Education	1	6%	2	6%	0	0%	3	5%
Continuing Education	4	24%	9	28%	2	33%	15	27%
Unavailable	1	6%	3	9%	1	0%	5	9%
Unemployed and Seeking	1	6%	1	3%	1	0%	3	5%
Total In Sample	17		32		6		55	
Total In Class	19		35			7	61	
Official Outcome Rate	g	94%	97%			80%	94%	

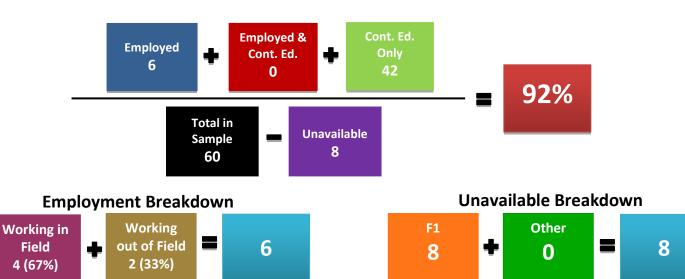


#### Occupations: Captain- NYPD

Family Worker Patient Transport Manager Pension Operation Analyst Supervisor/Tax Preparer Trade Floor Support Engineer Captain- NYPD Family Worker Patient Transport Manager Pension Operation Analyst

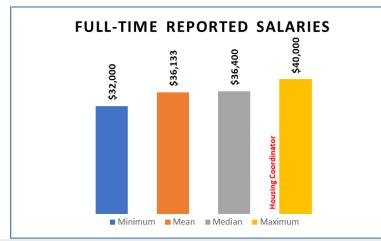
### AAS in Sports Management

The total number of graduates in the AAS in Sports Management major is 69. Data was collected on 87% of the class (sample size 60).



### **OFFICIAL OUTCOME RATE**

Categories	Bronx		Online		New R	lochelle	Total	
	#	%	#	%	#	%	#	%
Sample Size	80	%	100%		9	1%	87%	
Employed	2	10%	0	0%	4	10%	6	10%
Employed and Continuing								
Education	0	0%	0	0%	0	0%	0	0%
Continuing Education	15	75%	0	0%	27	69%	42	70%
Unavailable	0	0%	1	100%	7	0%	8	13%
Unemployed and Seeking	3	15%	0	0%	1	0%	4	7%
Total In Sample	20		1		39		60	
Total In Class	25		1		43		69	
Official Outcome Rate	85	%	n/a		97%		92%	

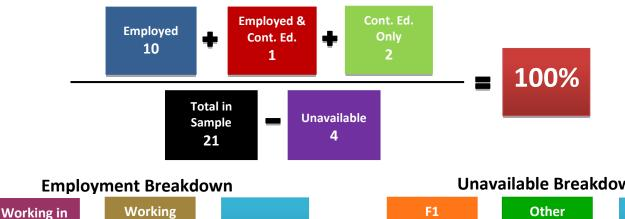


Occupations: Coach Group Leader Trainer/Coach

## **BBA in Sports Management**

The total number of graduates in the BBA in Sports Management major is 21. Data was collected on 81% of the class (sample size 17).

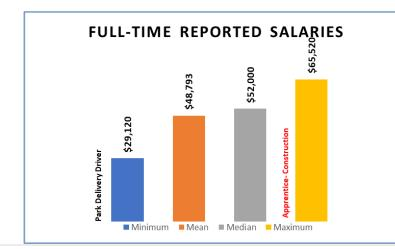
### **OFFICIAL OUTCOME RATE**





Unavailable Breakdown											
F1	_	Other	_								
2	٠	2		4							

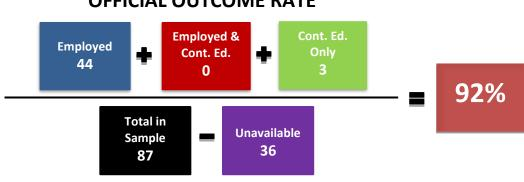
Categories	Bronx		Online		New Re	ochelle	Total	
	#	%	#	%	#	%	#	%
Sample Size	63	%	10	)0%	91	.%	81%	
Employed	4	80%	1	0%	5	50%	10	59%
Employed and Continuing								
Education	0	0%	0	0%	1	10%	1	6%
Continuing Education	0	0%	0	0%	2	20%	2	12%
Unavailable	1	20%	1	0%	2	0%	4	24%
Unemployed and Seeking	0	0%	0	0%	0	0%	0	0%
Total In Sample	5		2		10		17	
Total In Class	8		2		11		21	
Official Outcome Rate	100	0%	100%		100%		100%	



<u>Occupations:</u> Group Leader Activity Recreation Specialist Youth Coach

### Master's in Business Administration

The total number of graduates in the Master's in Business Administration major is 92. Data was collected on 95% of the class (sample size 87).



### **OFFICIAL OUTCOME RATE**

#### **Employment Breakdown**

Working in Field 39 (89%)

Working out of Field 44 5 (11%)

#### **Unavailable Breakdown**



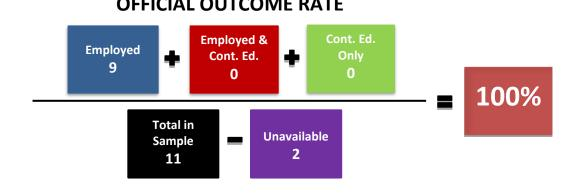
Categories	Bronx		Online		New Rochelle		Total	
	#	%	#	%	#	%	#	%
Sample Size	94	1%	100%		93%		95%	
Employed	28	93%	13	68%	3	8%	44	51%
Employed and Continuing Education	0	0%	0	0%	0	0%	0	0%
Continuing Education	1	3%	1	5%	1	3%	3	3%
Unavailable	0	0%	5	26%	31	0%	36	41%
Unemployed and Seeking	1	3%	0	0%	3	0%	4	5%
Total In Sample	30		19		38		87	
Total In Class	32		19		41		92	
Official Outcome Rate	97%		100%		57%		92%	



**Occupations:** Assistant Director of Programs **Director of Ambulatory Services Pharmaceutical Consultant** Senior Accountant **Transportation Management VP/Product Controller** 

# Master's in Accounting

The total number of graduates in the Master's in Accounting major is 11. Data was collected on 100% of the class (sample size 11).



### **OFFICIAL OUTCOME RATE**

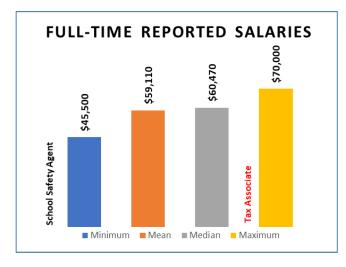
**Employment Breakdown** 



**Unavailable Breakdown** 



Categories	Bronx		Online		New Rochelle		Total		
	#	%	#	%	#		%	#	%
Sample Size		100%	N/A		100%		0%	100%	
Employed	8	100%	0	0%		1	100%	9	100%
Employed and Continuing Education	0	0%	0	0%			0%	0	0%
Continuing Education	0	0%	0	0%			0%	0	0%
Unavailable	0	0%	0	0%	2		0%	2	0%
Unemployed and Seeking	0	0%	0	0%			0%	0	0%
Total In Sample	8		0	0%		3		11	
Total In Class	8		N/A		3		11		
Official Outcome Rate	100%		N/A		100%			100%	



**Occupations:** Accounting Ops Associate Analyst Audit & Assurance Associate Staff Accountant **Tax Associate**