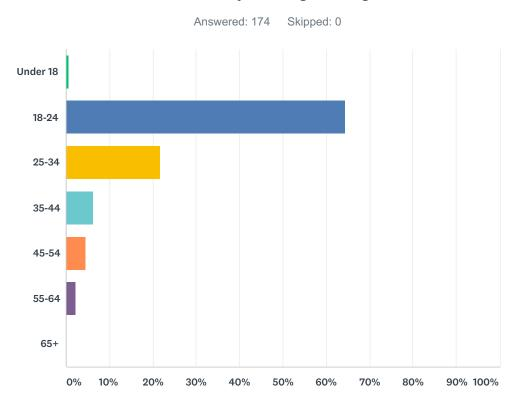
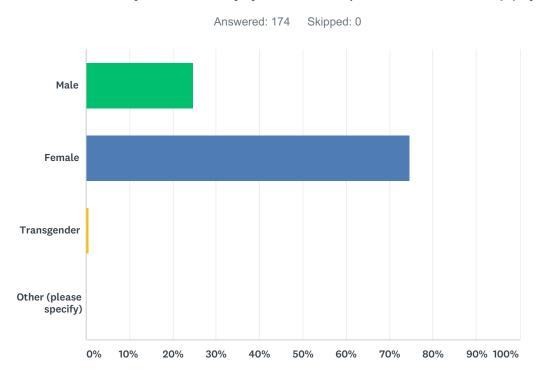
## Q1 Select your age range.



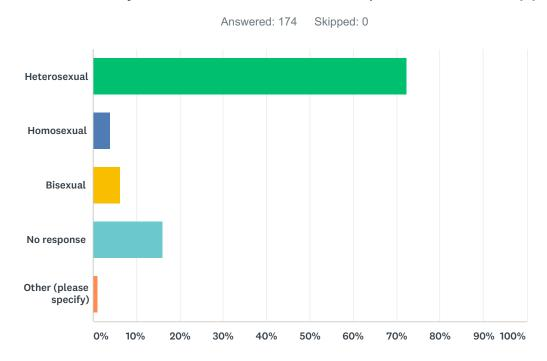
ANSWER CHOICES	RESPONSES	
Under 18	0.57%	1
18-24	64.37%	112
25-34	21.84%	38
35-44	6.32%	11
45-54	4.60%	8
55-64	2.30%	4
65+	0.00%	0
TOTAL		174

### Q2 How do you identify yourself? (check all that apply)



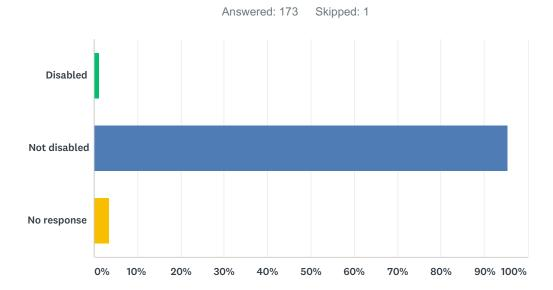
ANSWER CHOICES	RESPONSES	
Male	24.71%	43
Female	74.71%	130
Transgender	0.57%	1
Other (please specify)	0.00%	0
Total Respondents: 174		

## Q3 What is your sexual orientation? (check all that apply)



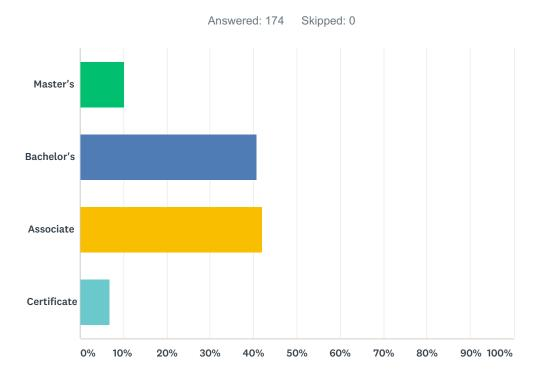
ANSWER CHOICES	RESPONSES	
Heterosexual	72.41%	126
Homosexual	4.02%	7
Bisexual	6.32%	11
No response	16.09%	28
Other (please specify)	1.15%	2
Total Respondents: 174		

### Q4 What is your disability status?



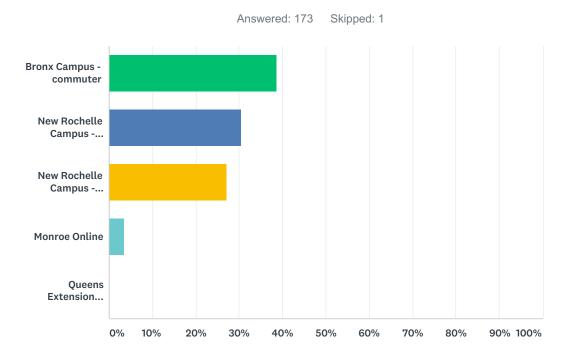
ANSWER CHOICES	RESPONSES	
Disabled	1.16%	2
Not disabled	95.38%	165
No response	3.47%	6
TOTAL		173

### Q5 What is your degree level?



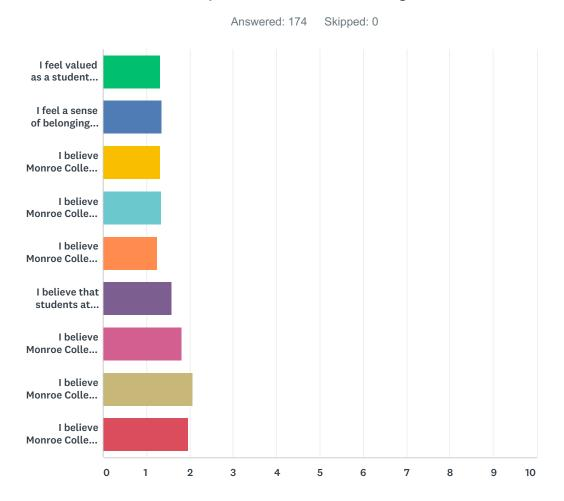
ANSWER CHOICES	RESPONSES	
Master's	10.34%	18
Bachelor's	40.80%	71
Associate	41.95%	73
Certificate	6.90%	12
TOTAL		174

### Q6 Please indicate your student type.



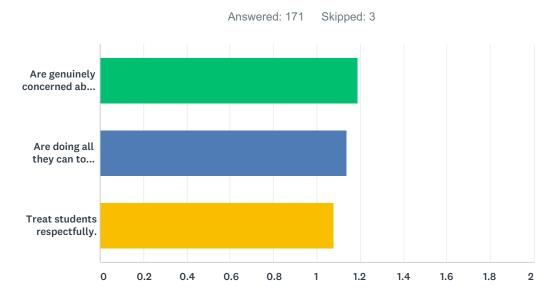
ANSWER CHOICES	RESPONSES	
Bronx Campus - commuter	38.73%	67
New Rochelle Campus - commuter	30.64%	53
New Rochelle Campus - resident	27.17%	47
Monroe Online	3.47%	6
Queens Extension Center - commuter	0.00%	0
TOTAL		173

### Q7 Please respond to the following statements.



	YES	NO	NOT SURE	TOTAL	WEIGHTED AVERAGE
I feel valued as a student at Monroe College.	79.31% 138	9.77% 17	10.92% 19	174	1.32
I feel a sense of belonging at Monroe College.	75.72% 131	11.56% 20	12.72% 22	173	1.37
I believe Monroe College tries to protect the rights of ALL students.	79.31% 138	9.20% 16	11.49% 20	174	1.32
I believe Monroe College tries to ensure that ALL students are treated fairly.	77.01% 134	12.64% 22	10.34% 18	174	1.33
I believe Monroe College tries to ensure that ALL students are safe.	84.97% 147	5.20% 9	9.83% 17	173	1.25
I believe that students at Monroe College respect one another.	61.27% 106	19.08% 33	19.65% 34	173	1.58
I believe Monroe College is doing a good job of trying to prevent sexual assault from happening.	56.07% 97	5.78% 10	38.15% 66	173	1.82
I believe Monroe College is doing a good job of providing needed services to victims of sexual assault.	43.68% 76	5.17% 9	51.15% 89	174	2.07
I believe Monroe College is doing a good job of educating students about sexual assault.	43.10% 75	16.67% 29	40.23% 70	174	1.97

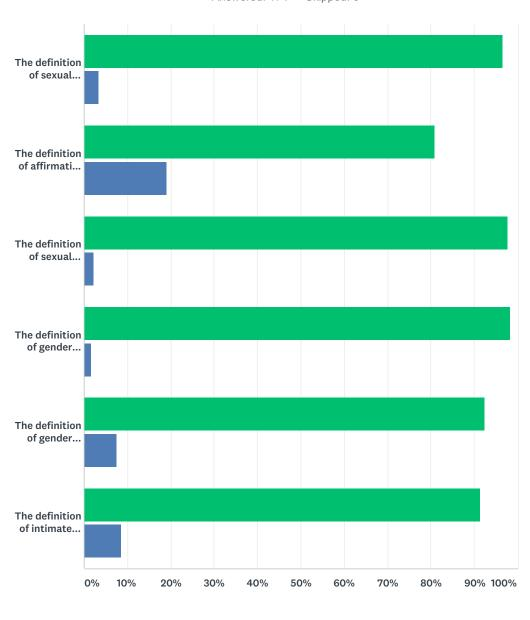
### Q8 Overall, the Public Safety officials at Monroe College ...



	YES	NO	TOTAL	WEIGHTED AVERAGE	
Are genuinely concerned about my well-being.	81.18% 138	18.82% 32	170		1.19
Are doing all they can to protect students from harm.	86.47% 147	13.53% 23	170		1.14
Treat students respectfully.	91.81% 157	8.19% 14	171		1.08

### Q9 Do you know...





	YES	NO	TOTAL
The definition of sexual assault?	96.55% 168	3.45% 6	174
The definition of affirmative consent?	81.03% 141	18.97% 33	174
The definition of sexual harassment?	97.70% 170	2.30% 4	174
The definition of gender discrimination?	98.28% 171	1.72% 3	174

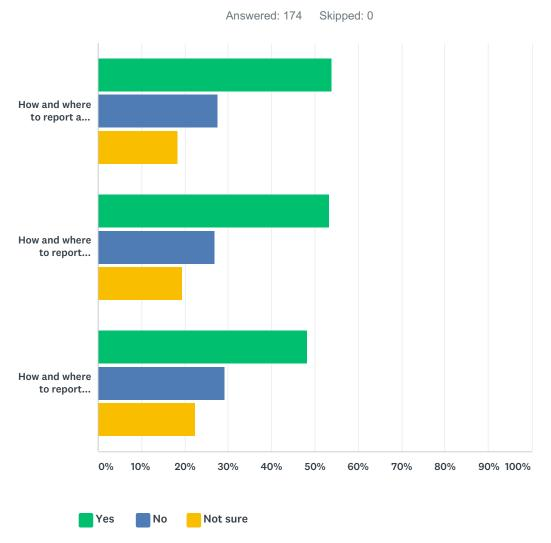
No

Yes

#### Monroe College Campus Climate Survey: Title IX

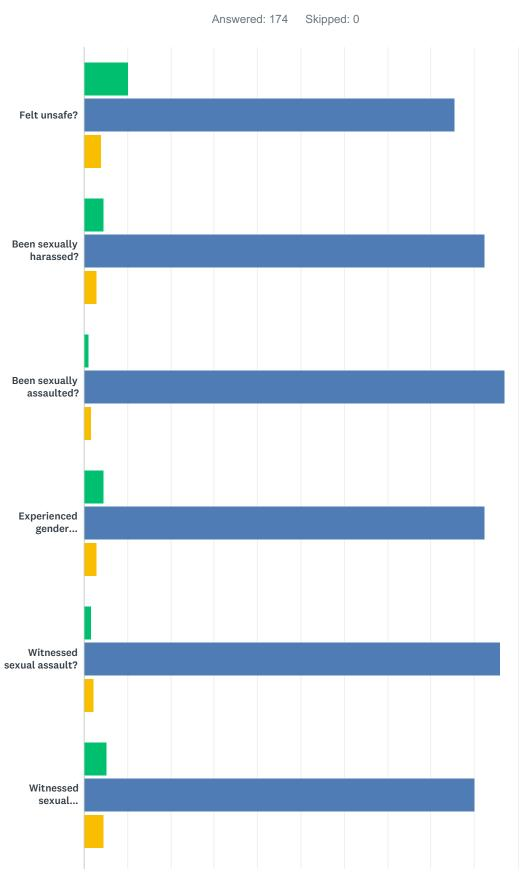
The definition of gender violence?	92.53% 161	7.47% 13	174
The definition of intimate partner violence?	91.38%	8.62%	
	159	15	174

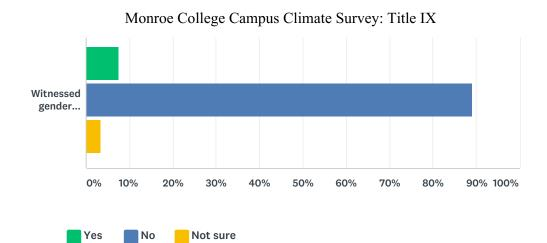
## Q10 Do you know...



	YES	NO	NOT SURE	TOTAL
How and where to report a sexual assault?	54.02% 94	27.59% 48	18.39% 32	174
How and where to report sexual harassment?	53.45% 93	27.01% 47	19.54% 34	174
How and where to report gender discrimination?	48.28% 84	29.31% 51	22.41% 39	174

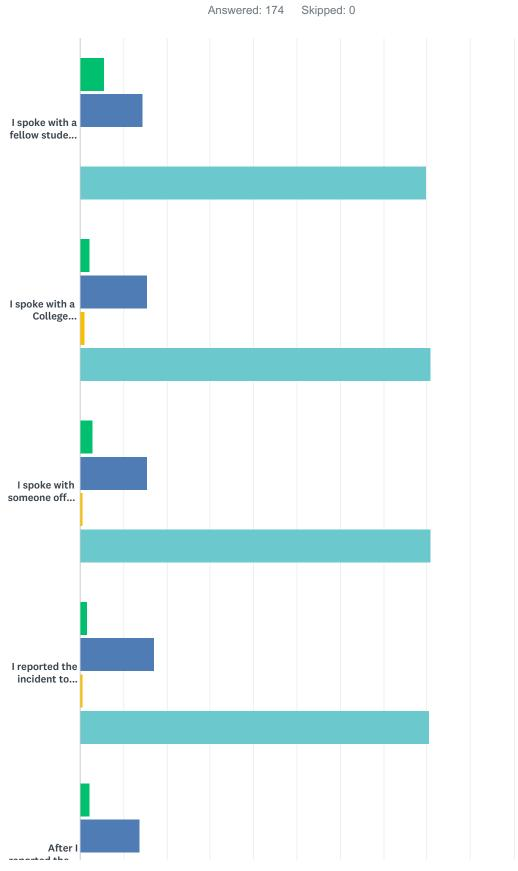
## Q11 Do any of the below apply to your personal experience ON CAMPUS since September 2017?

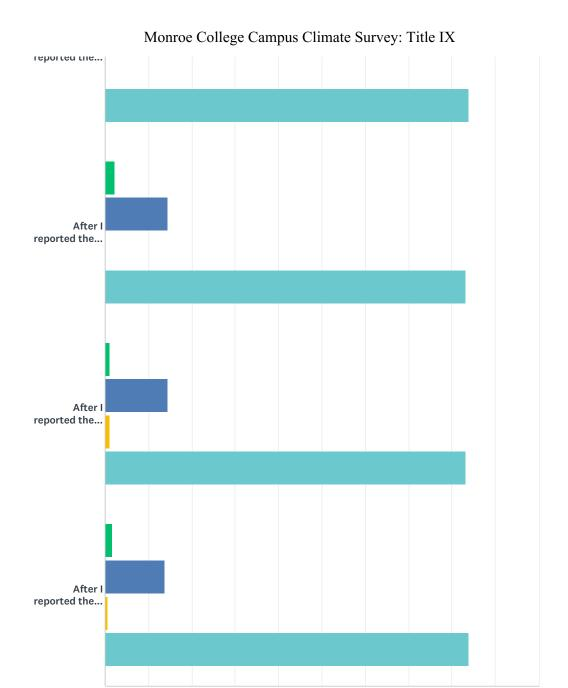




	YES	NO	NOT SURE	TOTAL
Felt unsafe?	10.34% 18	85.63% 149	4.02% 7	174
Been sexually harassed?	4.60% 8	92.53% 161	2.87% 5	174
Been sexually assaulted?	1.15% 2	97.13% 169	1.72% 3	174
Experienced gender discrimination?	4.60% 8	92.53% 161	2.87% 5	174
Witnessed sexual assault?	1.72% 3	95.98% 167	2.30% 4	174
Witnessed sexual harassment?	5.17% 9	90.23% 157	4.60% 8	174
Witnessed gender discrimination?	7.47% 13	89.08% 155	3.45% 6	174

## Q12 If you HAVE been the victim of sexual harassment, do any of the below apply to your experience?





	YES	NO	NOT SURE	NOT APPLICABLE	TOTAL
I spoke with a fellow student on campus regarding the incident.	5.75% 10	14.37% 25	0.00%	79.89% 139	174
I spoke with a College Official (Dean, Public Safety Officer, Professor, etc.) on campus regarding the incident.	2.30% 4	15.52% 27	1.15% 2	81.03% 141	174
I spoke with someone off campus regarding the incident.	2.87% 5	15.52% 27	0.57% 1	81.03% 141	174
I reported the incident to local law enforcement.	1.72% 3	17.24% 30	0.57% 1	80.46% 140	174

0%

Yes

10%

20%

30%

Not sure

40%

50%

Not applicable

60%

70%

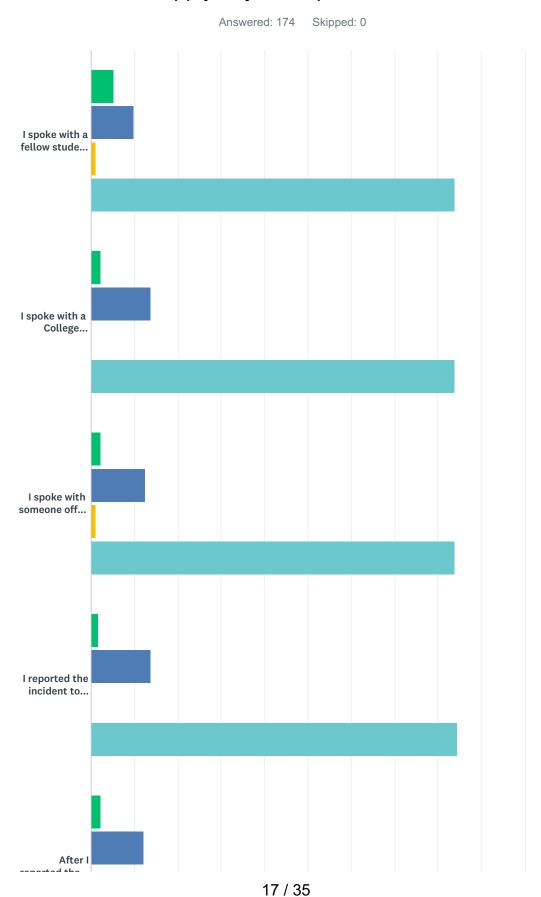
80%

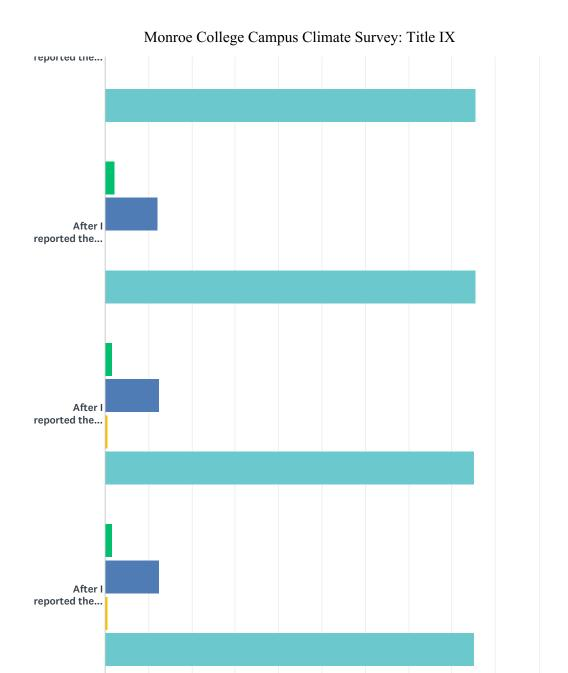
90% 100%

#### Monroe College Campus Climate Survey: Title IX

After I reported the incident to a College Official, a campus investigation took place.	2.30% 4	13.79% 24	0.00%	83.91% 146	174
After I reported the incident to a College Official, a campus hearing took place.	2.30%	14.37%	0.00%	83.33%	
3 ··· • · · · · · · · · · · · · · · · ·	4	25	0	145	174
After I reported the incident to local law enforcement, a legal action took place.	1.15%	14.37%	1.15%	83.33%	
	2	25	2	145	174
After I reported the incident, a satisfactory solution was reached.	1.72%	13.79%	0.57%	83.91%	
	3	24	1	146	174

# Q13 If you HAVE been the victim of sexual assault, do any of the below apply to your experience?





	YES	NO	NOT SURE	NOT APPLICABLE	TOTAL
I spoke with a fellow student on campus regarding the incident.	5.17% 9	9.77% 17	1.15% 2	83.91% 146	174
I spoke with a College Official (Dean, Public Safety Officer, Professor, etc.) on campus regarding the incident.	2.30% 4	13.79% 24	0.00%	83.91% 146	174
I spoke with someone off campus regarding the incident.	2.30% 4	12.64% 22	1.15% 2	83.91% 146	174
I reported the incident to local law enforcement.	1.72% 3	13.79% 24	0.00%	84.48% 147	174

0%

Yes

10%

20%

30%

Not sure

40%

50%

Not applicable

60%

70%

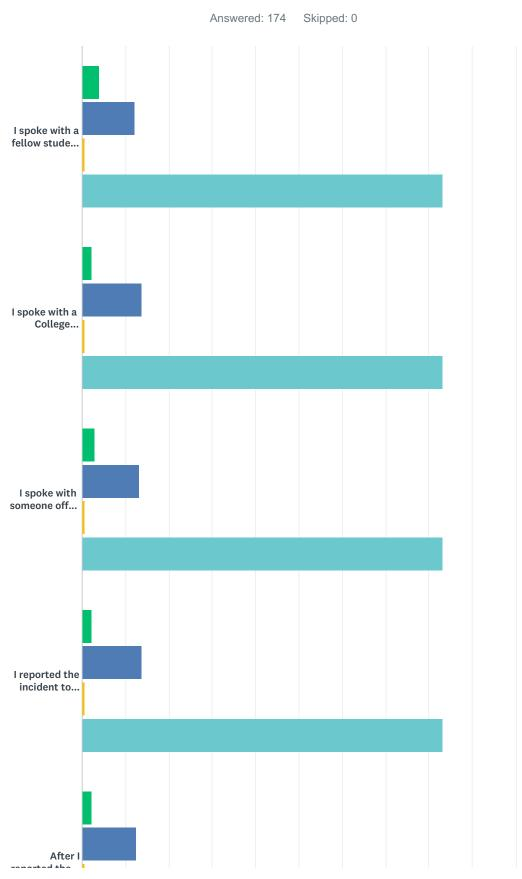
80%

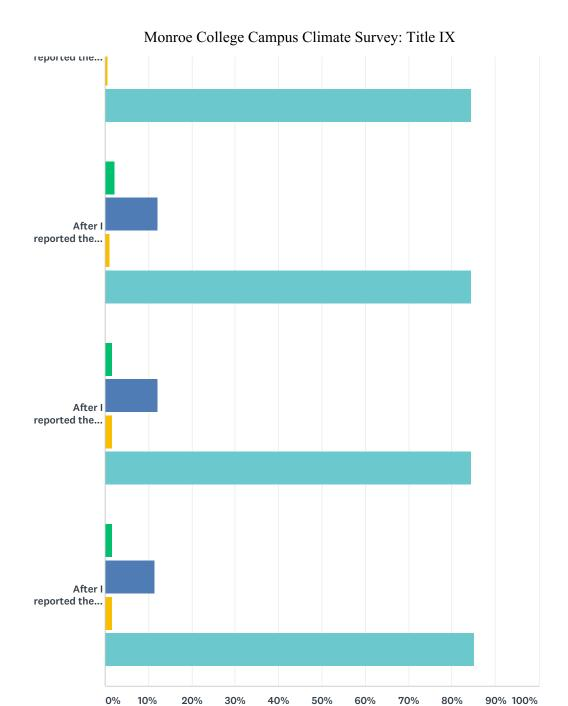
90% 100%

#### Monroe College Campus Climate Survey: Title IX

2.30% 4	12.07% 21	0.00%	85.63% 149	174
2.30%	12.07%	0.00%	85.63%	
4	21	0	149	174
1.72%	12.64%	0.57%	85.06%	
3	22	1	148	174
1.72%	12.64%	0.57%	85.06%	
3	22	1	148	174
	2.30% 4 1.72% 3	4 21 2.30% 12.07% 4 21 1.72% 12.64% 3 22 1.72% 12.64%	4 21 0  2.30% 12.07% 0.00% 4 21 0  1.72% 12.64% 0.57% 3 22 1  1.72% 12.64% 0.57%	4     21     0     149       2.30%     12.07%     0.00%     85.63%       4     21     0     149       1.72%     12.64%     0.57%     85.06%       3     22     1     148       1.72%     12.64%     0.57%     85.06%       85.06%     85.06%

## Q14 If you HAVE been the victim of gender discrimination, do any of the below apply to your experience?





	YES	NO	NOT SURE	NOT APPLICABLE	TOTAL
I spoke with a fellow student on campus regarding the incident.	4.02% 7	12.07% 21	0.57% 1	83.33% 145	174
I spoke with a College Official (Dean, Public Safety Officer, Professor, etc.) on campus regarding the incident.	2.30% 4	13.79% 24	0.57% 1	83.33% 145	174
I spoke with someone off campus regarding the incident.	2.87% 5	13.22% 23	0.57%	83.33% 145	174
I reported the incident to local law enforcement.	2.30% 4	13.79% 24	0.57% 1	83.33% 145	174

Not applicable

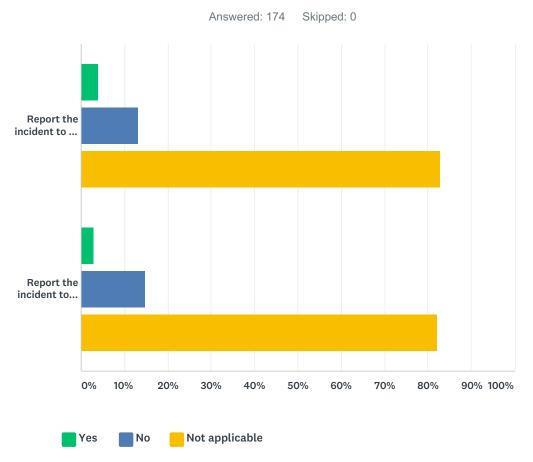
Not sure

Yes

#### Monroe College Campus Climate Survey: Title IX

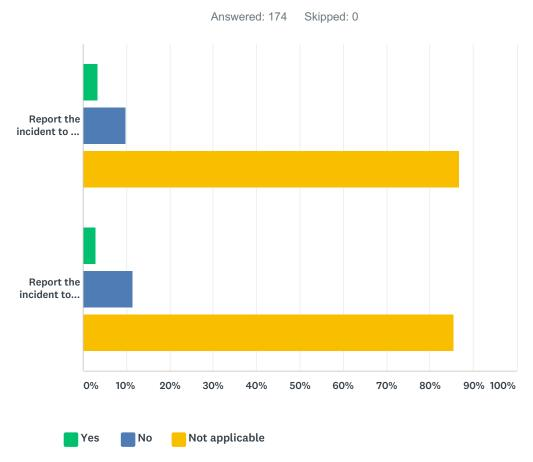
After I reported the incident to a College Official, a campus investigation took place.	2.30% 4	12.64% 22	0.57% 1	84.48% 147	174
After I reported the incident to a College Official, a campus hearing took place.	2.30%	12.07%	1.15%	84.48%	
Autor reported the incident to a conege chicial, a campus hearing took place.	2.00 /0				
	4	21	2	147	174
After I reported the incident to local law enforcement, a legal action took place.	1.72%	12.07%	1.72%	84.48%	
	3	21	3	147	174
After I reported the incident, a satisfactory solution was reached.	1.72%	11.49%	1.72%	85.06%	
	3	20	3	148	174

### Q15 If you have been a witness of sexual harassment, did you...



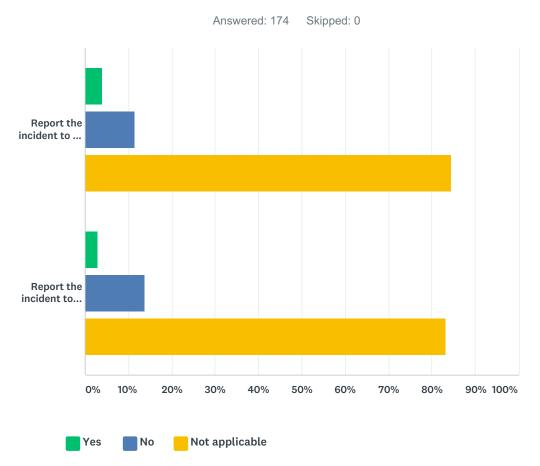
	YES	NO	NOT APPLICABLE	TOTAL
Report the incident to a college official?	4.02% 7	13.22% 23	82.76% 144	174
Report the incident to local law enforcement?	2.87% 5	14.94% 26	82.18% 143	174

### Q16 If you have been a witness of sexual assault, did you...



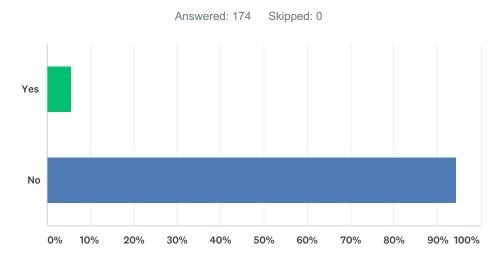
	YES	NO	NOT APPLICABLE	TOTAL
Report the incident to a college official?	3.45% 6	9.77% 17	86.78% 151	174
Report the incident to local law enforcement?	2.87% 5	11.49% 20	85.63% 149	174

### Q17 If you have been a witness of gender discrimination, did you...



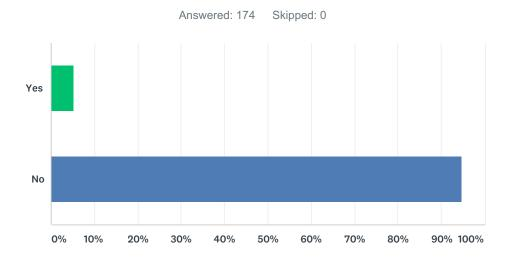
	YES	NO	NOT APPLICABLE	TOTAL
Report the incident to a college official?	4.02% 7	11.49% 20	84.48% 147	174
Report the incident to local law enforcement?	2.87% 5	13.79% 24	83.33% 145	174

## Q18 Since September 2017, has anyone on campus confided in you that they were the victim of sexual assault?



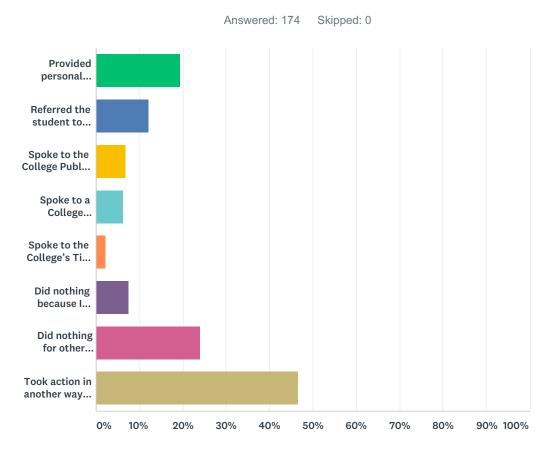
ANSWER CHOICES	RESPONSES	
Yes	5.75%	10
No	94.25%	164
TOTAL		174

## Q19 Since September 2017, has anyone on campus confided in you that they were the victim of sexual harassment?



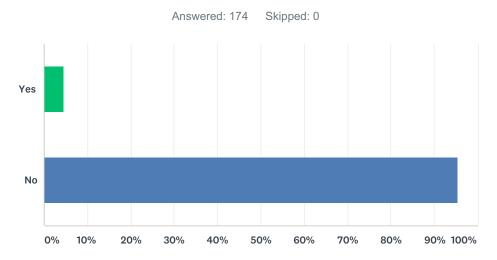
ANSWER CHOICES	RESPONSES	
Yes	5.17%	9
No	94.83%	165
TOTAL		174

## Q20 If you answered yes to questions 18, 19, and/or 20, what action did you take? (mark all that apply)



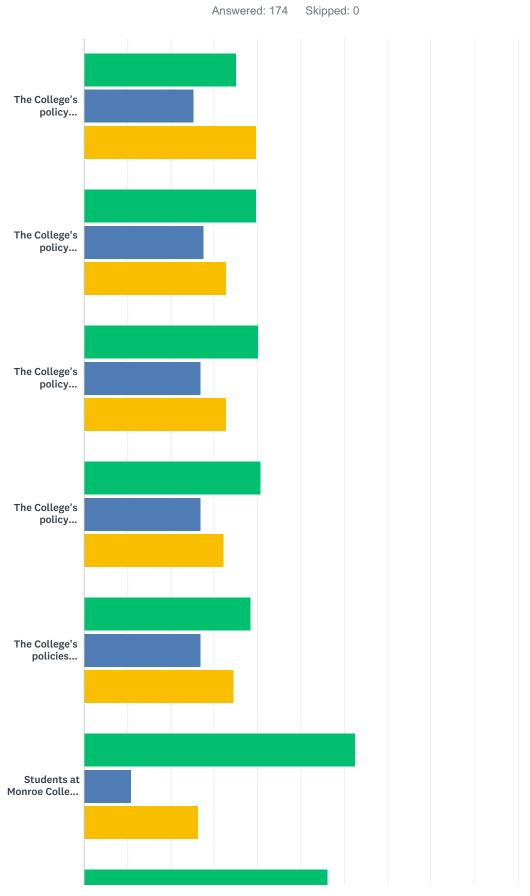
ANSWER CHOICES	RESPONSES	
Provided personal support and empathy	19.54%	34
Referred the student to resources	12.07%	21
Spoke to the College Public Safety officer	6.90%	12
Spoke to a College official	6.32%	11
Spoke to the College's Title IX coordinator	2.30%	4
Did nothing because I wasn't sure what to do	7.47%	13
Did nothing for other reasons	24.14%	42
Took action in another way (please specify)	46.55%	81
Total Respondents: 174		

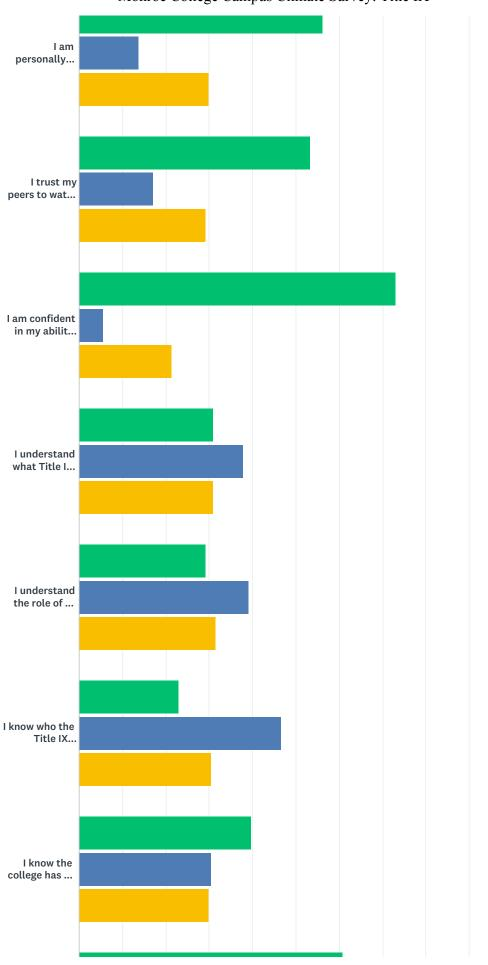
## Q21 Since September 2017, has anyone on campus confided in you that they were the victim of gender discrimination?

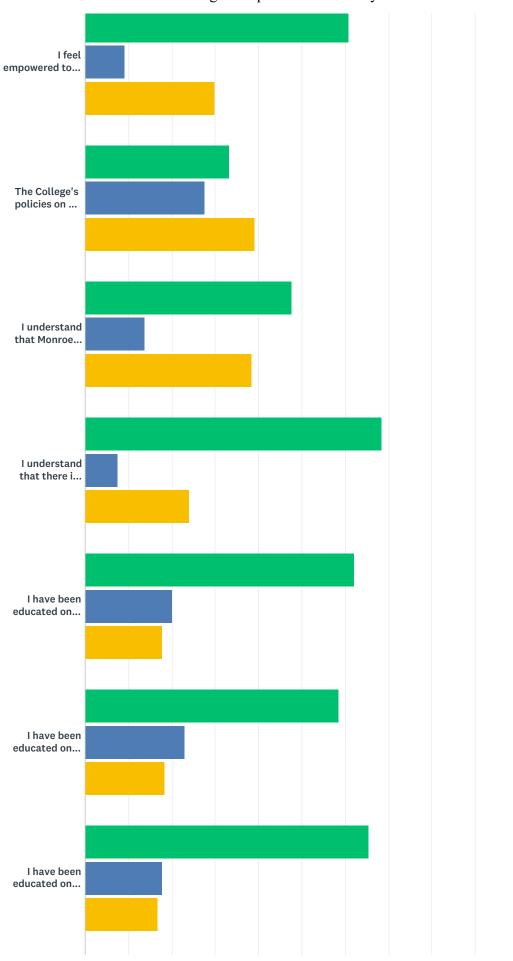


ANSWER CHOICES	RESPONSES	
Yes	4.60%	8
No	95.40%	166
TOTAL		174

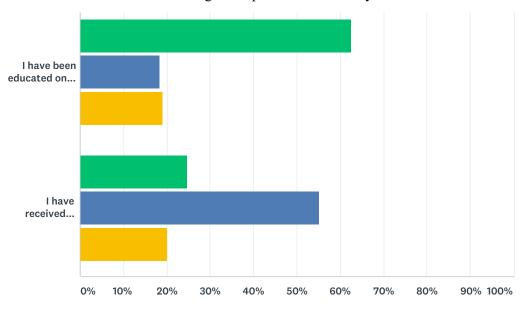
### Q22 Please respond to the following statements.







#### Monroe College Campus Climate Survey: Title IX



Yes

No

I know the college has an amnesty policy (allowing me to not be charged with offenses such as

I feel empowered to intervene in a sexual assault or harassment incident if I feel safe in doing so.

underage or on-campus drinking) to encourage me to report any victimization I may witness.

Not sure

			SURE	
The College's policy regarding gender discrimination is well-communicated.	35.06% 61	25.29% 44	39.66% 69	174
The College's policy regarding sexual violence is well-communicated.	39.66%	27.59%	32.76%	
	69	48	57	174
The College's policy regarding sexual harassment is well-communicated.	40.23%	27.01%	32.76%	
	70	47	57	174
The College's policy regarding sexual assault is well-communicated.	40.80%	27.01%	32.18%	
	71	47	56	174
The College's policies regarding dating violence, domestic violence, and stalking are well-	38.51%	27.01%	34.48%	
communicated.	67	47	60	174
Students at Monroe College would respect someone who did something to prevent sexual	62.64%	10.92%	26.44%	
assault.	109	19	46	174
I am personally aware of strategies to intervene if a situation had the potential for sexual assault	56.32%	13.79%	29.89%	
	98	24	52	174
I trust my peers to watch out for me on campus.	53.45%	17.24%	29.31%	
	93	30	51	174
I am confident in my ability to judge if someone is too intoxicated to give consent to sexual	72.99%	5.75%	21.26%	
activity.	127	10	37	174
I understand what Title IX is.	31.03%	37.93%	31.03%	
	54	66	54	174
I understand the role of the Title IX coordinator.	29.31%	39.08%	31.61%	
	51	68	55	174
I know who the Title IX coordinator is on my campus.	22.99%	46.55%	30.46%	
•	40	81	53	174

TOTAL

**YES** 

39.66%

60.92%

106

30.46%

9.20%

53

16

29.89%

29.89%

52

52

174

174

NO

NOT

#### Monroe College Campus Climate Survey: Title IX

The College's policies on the judiciary process following an alleged sexual assault, sexual	33.33%	27.59%	39.08%	
harassment, and/or gender discrimination incident are clear and well-communicated.	58	48	68	174
I understand that Monroe handles an investigative process impartially (fair, just, unbiased).		13.79%	38.51%	
	83	24	67	174
I understand that there is a difference between something being reported confidentially compared	68.39%	7.47%	24.14%	
to one's privacy being respected in the reporting process.	119	13	42	174
I have been educated on sexual assault.	62.07%	20.11%	17.82%	
	108	35	31	174
I have been educated on affirmative consent.	58.62%	22.99%	18.39%	
	102	40	32	174
I have been educated on sexual harassment.	65.52%	17.82%	16.67%	
	114	31	29	174
I have been educated on gender discrimination.	62.64%	18.39%	18.97%	
-	109	32	33	174
I have received bystander intervention training.	24.71%	55.17%	20.11%	
	43	96	35	174

## Q23 Please share any comments, concerns, or additional information below...

Answered: 43 Skipped: 131